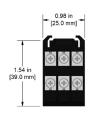
## **Specialty Terminal Blocks**



## JB934-1A



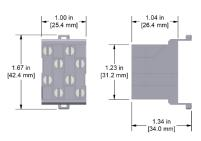




Terminal Block, Three Position, DIN Rail Mountable, for use with SCD Junction Boxes

## JB934-2A

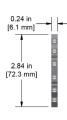


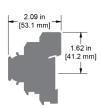


Terminal Block, Four Position, DIN Rail Mountable, for use with SCE Junction Boxes

## JB939-1A







Three-Position Terminal Blocks Aligned in One Row, for use with CRHT, PM130, PMX, PXE, and SCD Junction Boxes